

Fall 2018 Headcount 1,178 Full-time, Degree Seeking 23 Part-time, Special, Non-Degree Seeking 1,201 Total Headcount 1,185.70 FTE

Quick Facts 2018-2019

Hartwick College is a private liberal arts and sciences college located in Oneonta, NY, in the northern foothills of the Catskill Mountains. Hartwick's expansive curriculum emphasizes an experiential approach to the liberal arts. Through personalized teaching, collaborative research, a distinctive January Term, a wide range of internships, and vast study-abroad opportunities, Hartwick ensures that students are prepared for not just their first jobs, but for the world ahead. A Three-Year Bachelor's Degree Program and strong financial aid and scholarship offerings keep a Hartwick education affordable.

Class of 2022 Admissions Profile

Applications Received	Number Entering	25-75%-ile SAT (CR+M)	% Graduating in top 10% of High School Class
3,249	351	930-1100	9.00%

*Students request SAT to be considered in Admissions decision.

**Of those reporting rank.

Class Size		
15.2 11:1		
Average	Student-	
Class Size	Faculty Ratio	

Race/Ethnicity by Gender

	Female		Male	
	#	%	#	%
Asian	21	1.75%	13	1.08%
Black	52	4.33%	61	5.08%
Hawaiian/Pacific Islander	1	0.08%	-	-
Hispanic	71	5.91%	37	3.08%
Indian/AK Native	8	0.67%	6	0.50%
International	16	1.33%	20	1.67%
Unknown	81	6.74%	67	5.58%
White	458	38.13%	289	24.06%
TOTAL	708	58.95%	493	41.05%

*78% New York State Residents

*19 States and 20 Countries

Three Year Degree Program Accelerated Program of Study for **22** majors

New Freshman: New Transfer: Returning Students: Total 3-Year Program Enrollment:

Financial Aid Profile for All Students

Dessiving	Average	% of Full-time Students
Receiving Aid	Institutional	Receiving Federal Pell
Alu	Award	Grant
99.5%	\$25,996	41.1%

Overlap Institutions*

SUNY Oneonta University at Albany (SUNY) Utica College Le Moyne College Binghamton University (SUNY) SUNY Cortland St. John Fisher College Ithaca College

*Fall 2016 FAFSA Overlaps

Residential Life

80%	16
Hartwick	Students Live at
Students Live On-campus	Pine Lake
	Environmental
	Campus

Accounting (General & CPA) $^{+}$	_ [
Actuarial Mathmematics ⁺	
Anthropology⁺	T.
Art	
Art History ⁺	
Biochemistry	
Biology⁺	
Business Administration ⁺	
Chemistry⁺	
Cognitive Science*	
Computer Science ⁺	
Creative Writing	
Criminal Justice ⁺	
Documentary Photography*	
Economics ⁺	7[
English ⁺	
Environment, Sustainability, & Society ⁺	7[
Environmental Chemistry	1[
Environmental Science and Policy*	11
Finance*	71
French ⁺	71
Geology ⁺	11
Global Studies	٦ľ
Graphic Communications*	11
History ⁺	71
Individual Student Program	71
Latin American and Caribbean Studies*	71
Mathematics ⁺	41
Medical Technology	
Museum Studies*	1
Music	1
Music Education	1
Nursing ⁺	
Peace and Conflict Studies*	-
Philosophy ⁺	-
Physics	4
Political Science ⁺	-
Psychology ⁺	-
Public Health	-
	-
Religious Studies ⁺	\dashv
Sociology ⁺	\dashv
Spanish ⁺	\dashv
Theatre Arts ⁺	\dashv
U.S. Ethnic Studies*	\dashv
Women's and Gender Studies*	

Academic Programs
Special Programs
Certification in Elementary & Secondary
Education
Dual Certification in Special Education
and Childhood
and Middle Childhood
and Adolescence
Honors
Coaching
Pre-Professional Programs
Pre-allied Health Professions
Pre-engineering
Pre-law
Pre-medicine
Cooperative Programs
4-1 MBA Program
Clarkson University
Union Graduate College
3-2 Engineering
Clarkson University
Columbia University
3-3 J.D. Program
Albany Law School
Collaborative Program for Physical and
Occupational Therapy
Sage Graduate School
Partnership for Nursing Opportunities
Bassett Healthcare

Student Right-to-Kno	w
----------------------	---

60.90%

6-year Graduation Rate (Fall 2010 Cohort)*

43.00%

NCAA Division I Athlete 6year Graduation Rate (Fall 2009 Cohort)**

63.00%

NCAA Division III Athlete 6year Graduation Rate (Fall 2009 Cohort)**

70.40%

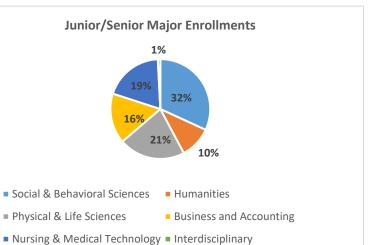
Retention Rate (Fall 2016

Cohort)*
*IPEDS Definition of Retention &
Graduation Rate

**NCAA Published Graduation Rate

Stevens-German Library

Books	209,006
E-books	4,560
Digital Databases	59
Media	3,241
Printed Serials	1,392
Electronic Serials	38,934



Hartwick Faculty				
Total Faculty	Full-time Faculty	Part-time Faculty	% Full-time with Highest Degree in Discipline	% of Tenured/ Tenure-track Faculty
176	108	68	79.6%	83.3%

Costs of	Attendance
----------	------------

Total	\$59,770
Personal expense allowance (books, travel, other)	\$1,400
Board (19 meals)	\$6,000
Room (double occupancy)	\$6 <i>,</i> 460
Fees (matriculation, activity, wellness, Pine Lake, campus card)	\$1,260
Tuition	\$44,650

First Destination Post Graduation, Class of 2017

40%

18%

33%

3%

6%

Hartwick Alumni/ae

19,407

Alumni/ae of

Record

12.2% Alumni/ae

Giving Rate



NCAA Division III Sports

	Men	Women
Basketball	✓	✓
Cross-Country	✓	✓
Equestrian		✓
Field Hockey		✓
Football	✓	
Indoor Track		✓
Lacrosse	✓	✓
Outdoor Track	✓	✓
Soccer	✓	✓
Swimming & Diving	✓	✓
Tennis		\checkmark
Volleyball		\checkmark

*392 Graduates (July 2016 - June 2017)

Employed Full-time

Employed Part-time

Other

Nursing

Biology

Sociology

Psychology

Graduate or Professional School

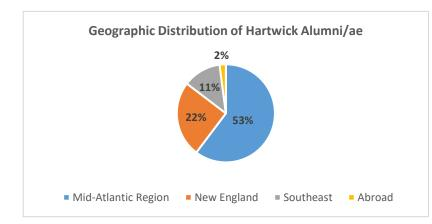
2017 Graduates Top Five

Majors

Volunteer or National Service

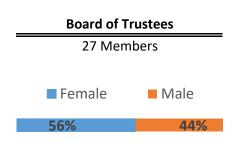
Business Administration

*392 (32%) of students participate in one or more sports.



Most Common Professional Fields of Hartwick Alumni/ae

Management	
Education	
Nursing	
Marketing/Sales	
*71.8% of alumni/ae graduated after 1980.	



74% Alumni/ae 5 Community Members

Occupational Areas
Education
Consulting
Financial Services
Healthcare
Nursing
Legal Services
Philanthropy

Classification and Accrediation

The 2017 Carnegie Classification of Institutions of Higher Education classifies Hartwick College as follows:		
Classification	Category	
Basic	Baccalaureate Colleges: Arts & Science Focus	
Undergraduate Instructional Program	Arts & Sciences Plus Professions, No Graduate Coexistence	
Control	Private, Not-for-Profit	
Enrollment Profile	Exclusively Undergraduate Four-year	
Undergraduate Profile	Four-year, Full-time, More Selective, Lower Transfer-in	
Size and Setting	Four-year, Small, Highly Residential	

Hartwick College is an independent college operating under a charter granted by the Regents of the University of the State of New York (www.regents.nysed.gov). Control of the College is vested in its Board of Trustees, and its academic programs are registered by

New York State Education Department Office of Higher Education Room 979 Education Building Annex Albany, NY 12234 (518) 474-5851

The College is accredited by the Middle States Commission on Higher Education (www.msche.org), the National Association of Schools of Art and Design (www.nasad.arts-accredit.org), the National Association of Schools of Music (www.nasm.arts-accredit.org). The baccalaureate nursing program at Hartwick College is accredited by the Commission on Collegiate Nursing Education (http://www.aacn.nche.edu/ccne-accreditation). The Bachelor of Science degree program in chemistry is approved by the American Chemical Society (www.acs.org). The Hartwick College Teacher Education Program has been accredited by the Council for Accreditation of Educator Preparation (caepnet.org).

Office of Institutional Research & Effectiveness Hartwick College One Hartwick Drive Bresee Hall, Room 322 Oneonta, NY 13820

www.hartwick.edu/ir